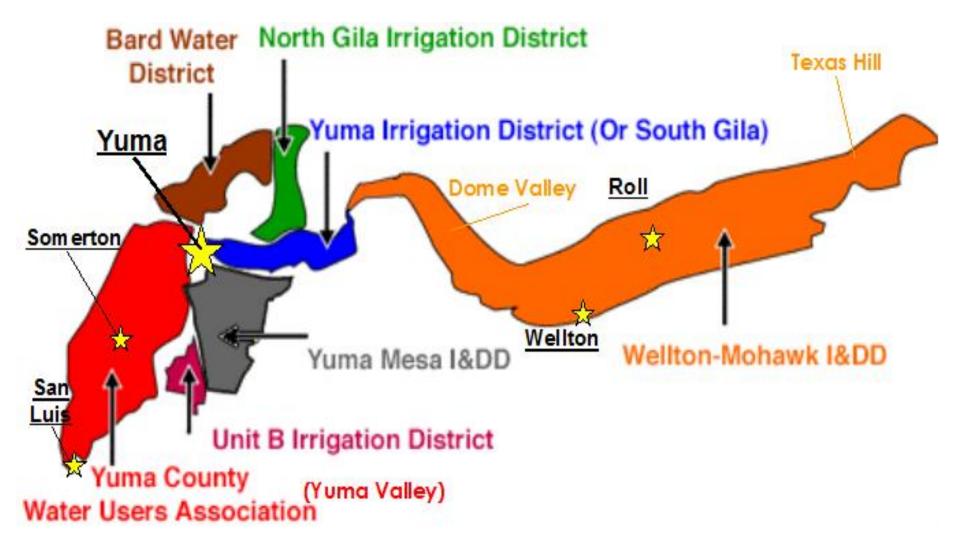
Yuma County Market Trends

Bill Moody Robert J. Moody Appraisers



Yuma County



Yuma County Irrigation

Irrigation	Size in	2016 Operation & Maintenance Fees.	
District Name	Irrigable Acres		
Yuma Project			
Yuma Valley (YCWUA)	50,000	\$98.00, includes first 5 acre feet.	
Bard Valley (BWD)	15,000	00 \$106.50, includes first 5 acre feet	
Unit 'B'	3,300	\$174.68, includes first 10 acre feet	
Gila Project			
North Gila Valley	y 6,000 \$65, includes first 5 acre feet		
South Gila Valley (YID)	12,000	\$58, includes first 5 acre feet	
Wellton Mohawk	60,000	\$98, includes first four acre feet	
Yuma Mesa	<u>19,200</u>	\$85, includes first 9 acre feet	
Total Acreage	165,500		



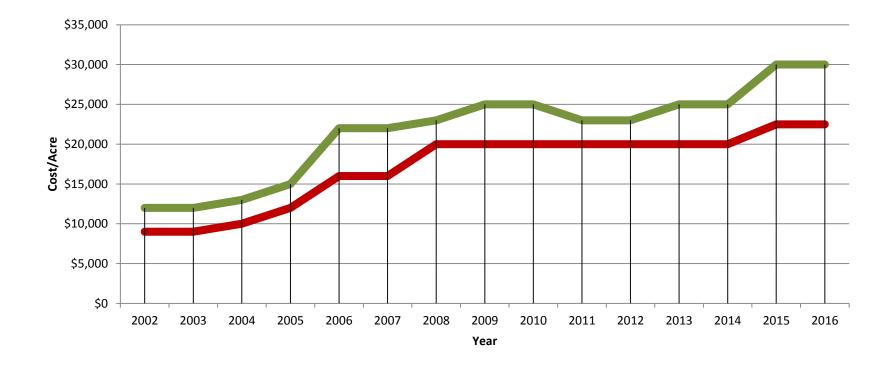
Values & Rent Rates For Irrigated Farmland in Yuma County & Bard Valley, February 2016

Location	Value	Sale Price	Annual	Rent Rates
	Per Acre	Activity / Trends	Cash Rents	Activity / Trends
Upper Yuma Valley	\$30,000 - \$36,000	Active / Upward	\$750 - \$900	Active / Upward
Lower Yuma Valley	\$25,000 - \$30,000	Active / Upward	\$600 - \$800	Active / Upward
North & South				
Gila Valleys	\$30,000 - \$36,000	Active / Upward	\$750 - \$900	Active / Upward
Yuma Mesa Districts	\$14,500 - \$20,000	Active / Upward	\$125 - \$200	Limited / Stable
Wellton-Mohawk Irrigation District				
Dome Valley	\$24,000 - \$31,500	Active / Upward	\$625 - \$775	Active / Upward
Wellton area	\$15,000 - \$25,000	Limited / Upward	\$450 - \$700	Active / Upward
Roll area	\$12,000 - \$16,000	Active / Upward	\$350 - \$550	Active / Upward
Texas Hill	\$10,000 - \$13,000	Limited / Upward	\$300 - \$450	Active / Upward
Wellton Mesa	\$9,000 - \$11,000	Limited / Upward	\$200 - \$250	Limited / Stable
Bard Valley, CA.				
Irrigated Farmland	\$22,500 - \$30,000	Active / Stable	\$700 - \$875	Active / Stable
Medjool Dates	\$60,000 - \$100,000	Active / Stable	\$.50 - \$.60/lb	Active / Stable



Bard Valley, CA. Irrigated Farmland

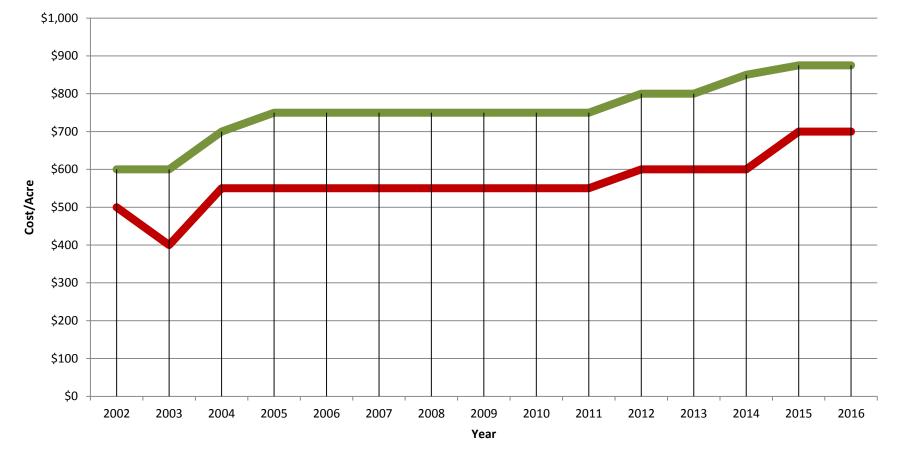
Sale Price/Acre





Bard Valley, CA. Irrigated Farmland

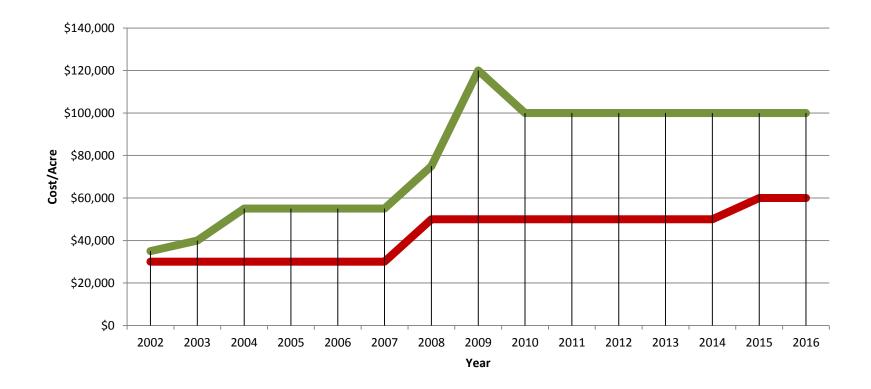
Annual Cash Rents





Medjool Dates

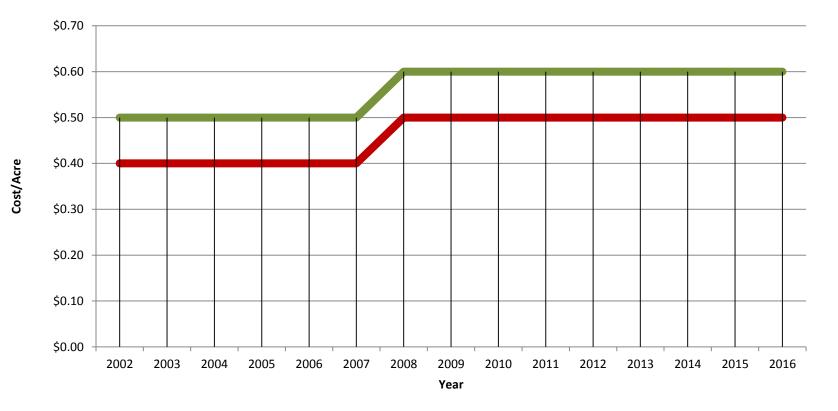
Sale Price/Acre





Medjool Dates

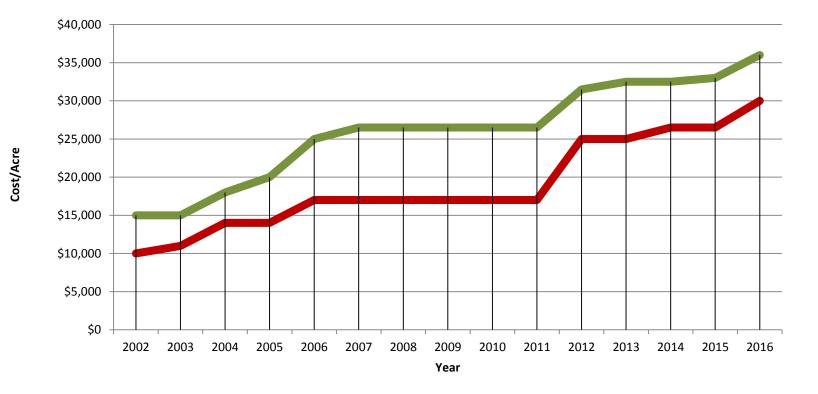
Annual Cash Rents



ANERICA SOCIETY OF FARM MANAGERS AND RURAL PPRAISERS

North and South Gila Valleys

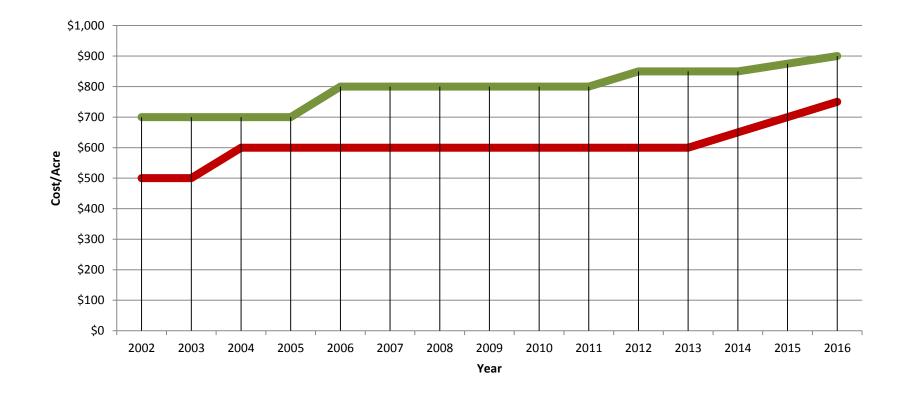
Sale Price/Acre



AMERICA SOCIETY OF FARM MANAGERS AND RURAL AD PRAISES

North and South Gila Valleys

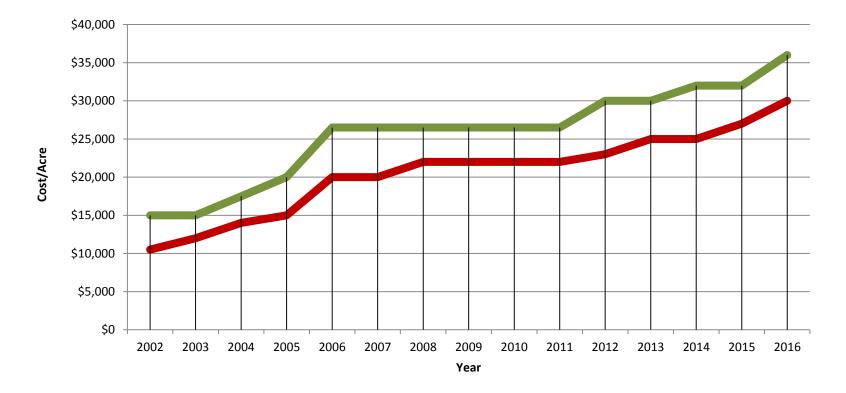
Annual Cash Rents





Upper Yuma Valley

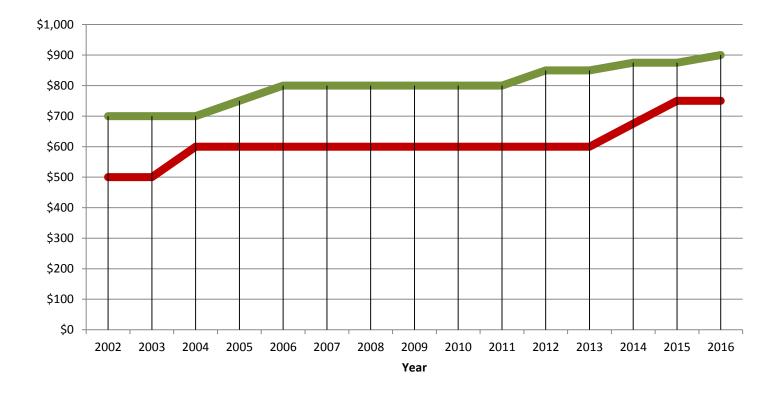
Sale Price/Acre



AMERICA SOCIETY OF FARM MANAGERS AND RURAL POPRAISERS

Upper Yuma Valley

Annual Cash Rents

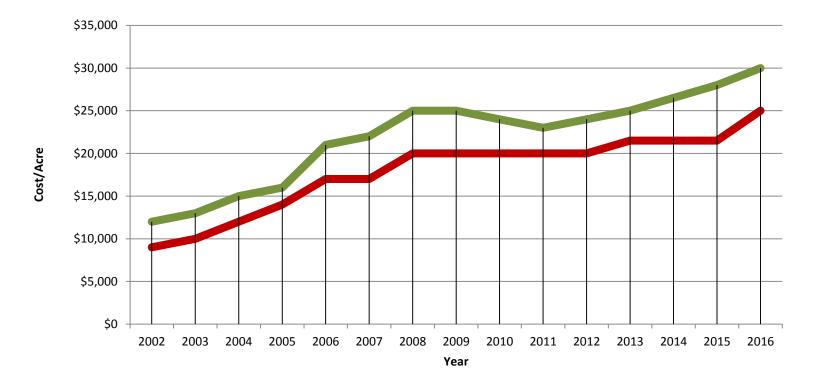




Cost/Acre

Lower Yuma Valley

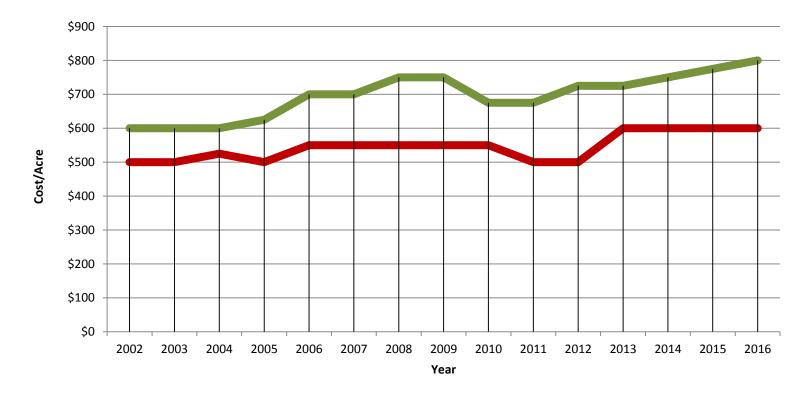
Sale Price/Acre



ANERICA SOCIETY OF FARM MANAGERS AND RURAL PRAISERS

Lower Yuma Valley

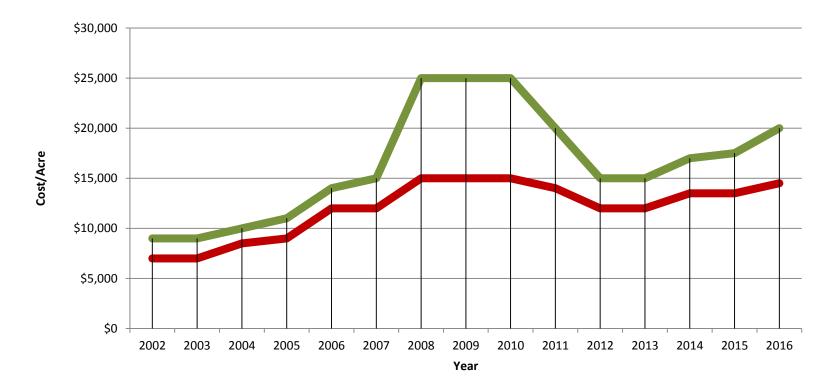
Annual Cash Rents





Yuma Mesa Districts

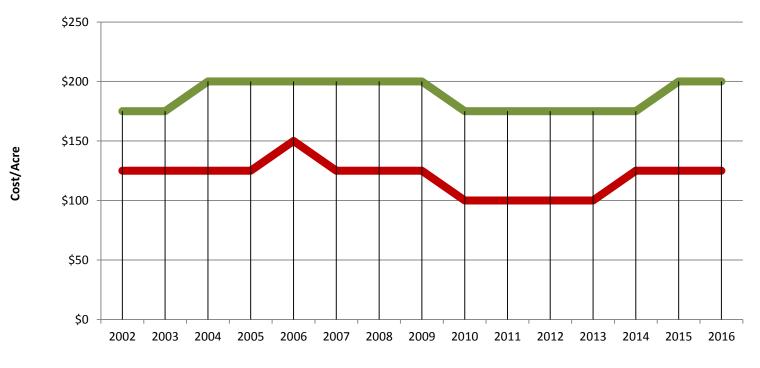
Sale Price/Acre





Yuma Mesa Districts

Annual Cash Rents

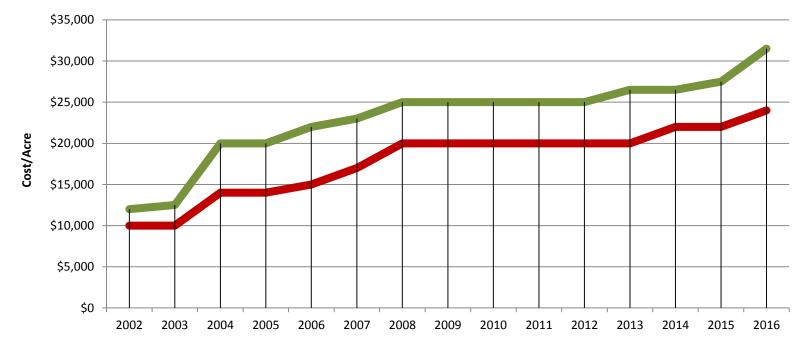


Year

AMERICAA SOCIETY OF FARM MANAGERS AND ARURAL APRAISETS

Wellton-Mohawk, Dome Valley

Sale Price/Acre

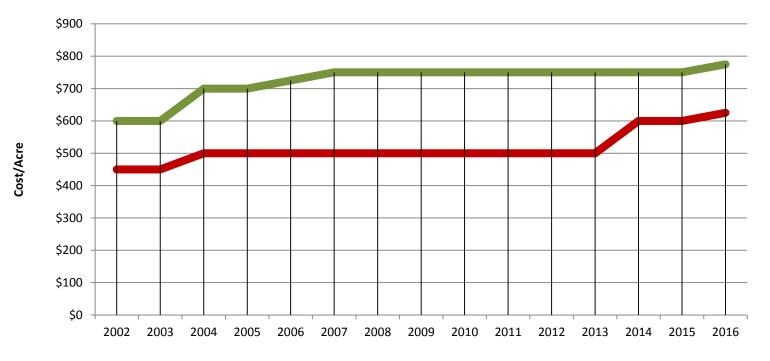


Year

AMERICA SOCIETY OF FARM MANAGERS AND RURAL ABRAISERS

Wellton-Mohawk, Dome Valley

Annual Cash Rents

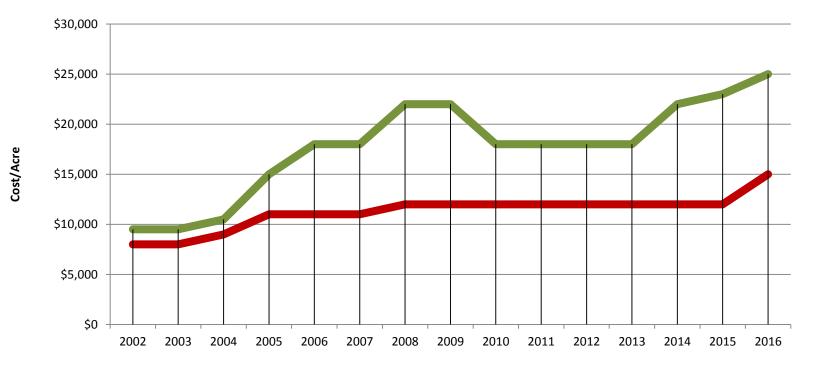


Year



Wellton Area

Sale Price/Acre

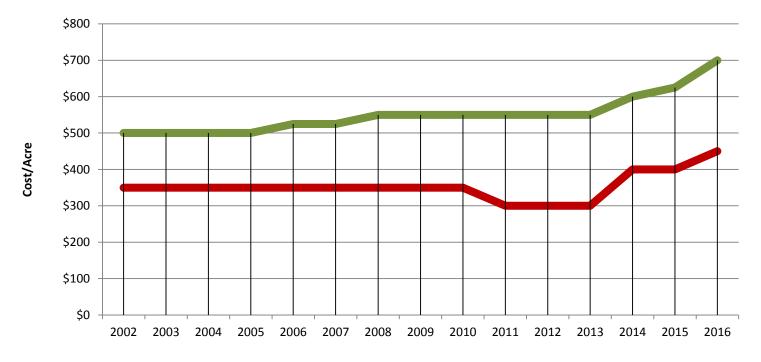


Year

AMERICAA SOCIETY OF FARM MANAGERS AND AND RURAL APRAISENS

Wellton Area

Annual Cash Rents

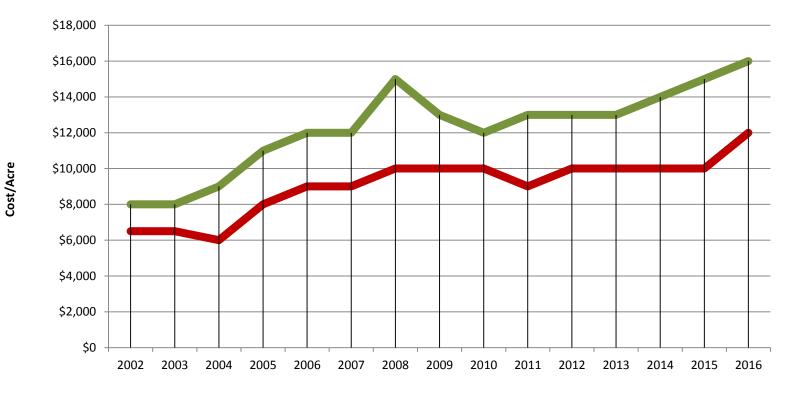


Year

AMERICAA SOCIETY OF FARM MANAGERS AND ARURAL APRAISERS

Roll Area

Sale Price/Acre

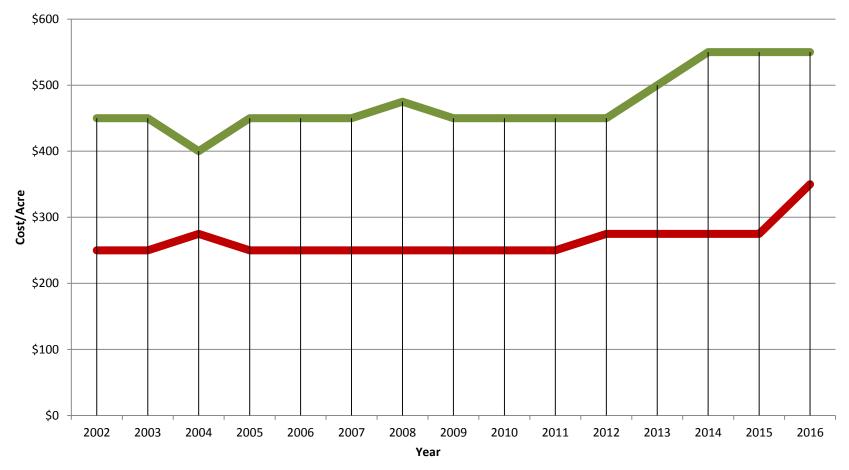


Year



Roll Area

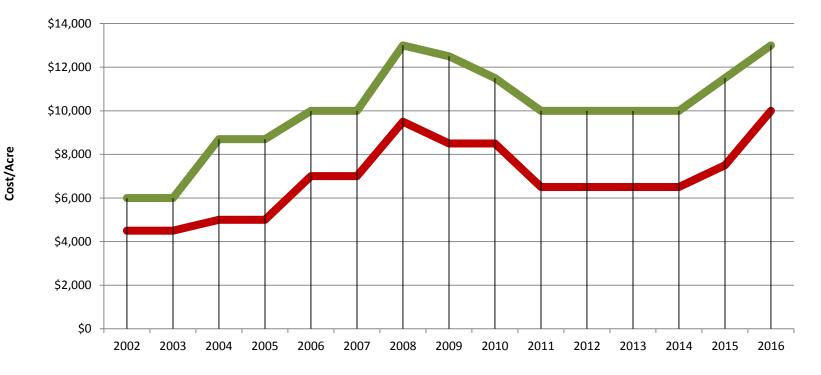
Annual Cash Rents



AND SOCIETY OF FARM MANAGERS AND RURAL SOPRAISERS

Texas Hill

Sale Price/Acre

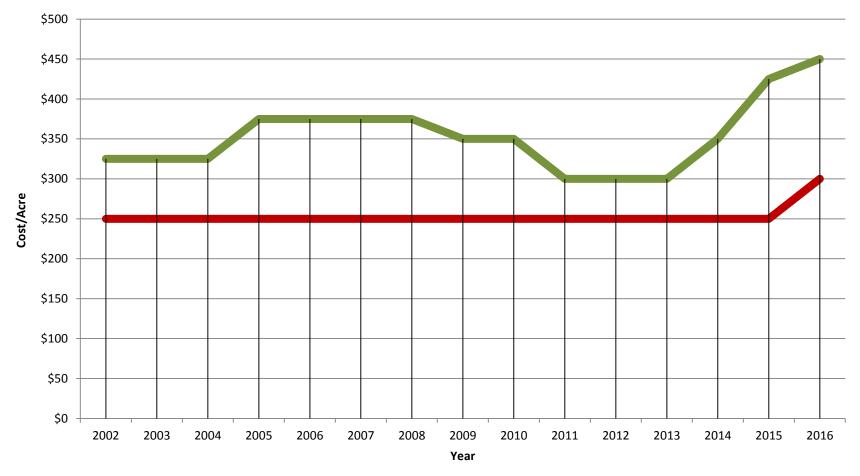


Year



Texas Hill

Annual Cash Rents



AMERICA SOCIETY OF FARM MANAGERS AND RURAL PARAISERS

Wellton Mesa

Sale Price/Acre

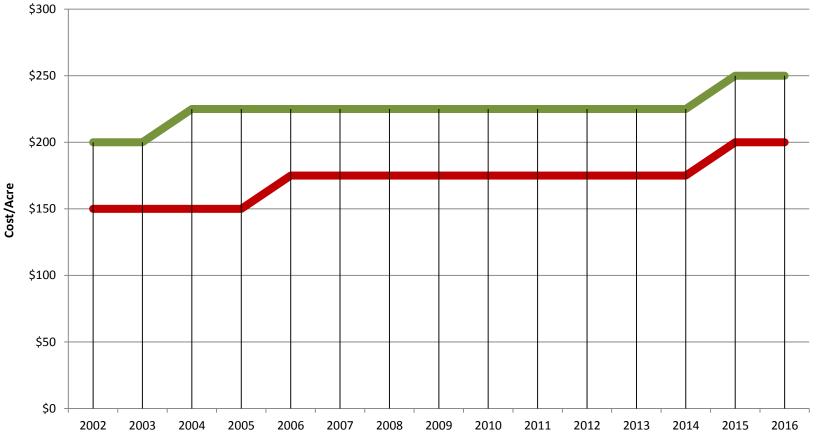


Year



Wellton Mesa





Year

AMERICA SOCIETY OF FARM MANAGERS AND RURAL APRAISES